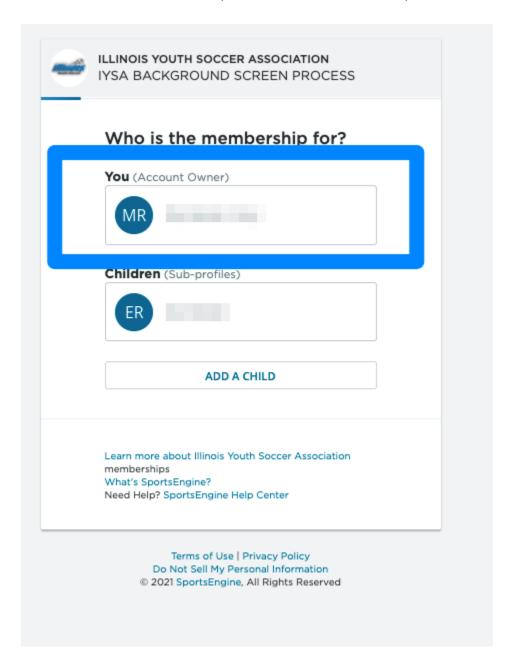
Step 1: Submit For 2023-2024 IYSA Membership

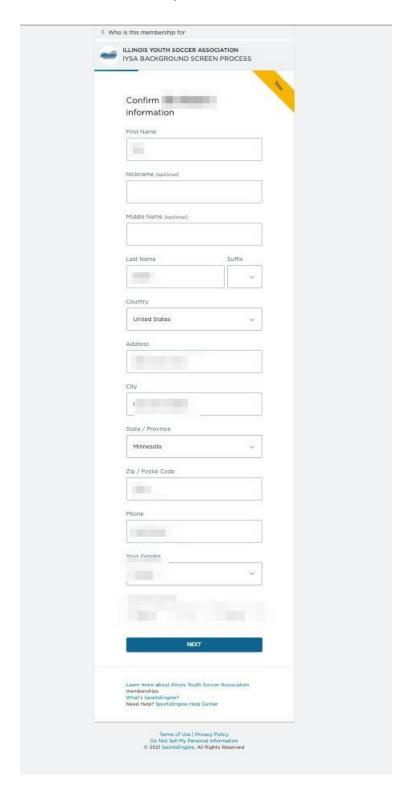
Click here to register for your 2023-2024 IYSA Risk Management Process membership.

When you click on the link above, you will be prompted to either log into your SportsEngine account (if you are not already) or to create a SportsEngine account and then proceed with completing the membership request.

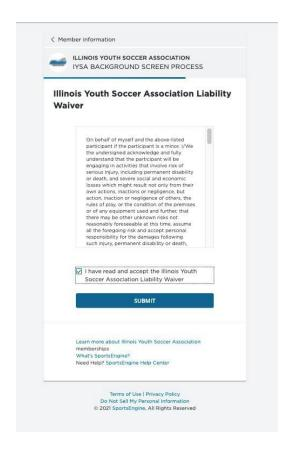
You will know you are logged into your SportsEngine account when you see your name as the "Account Owner" to select and proceed with the membership.



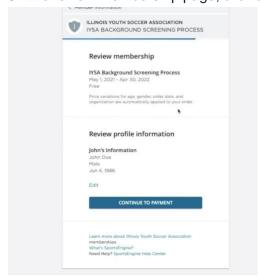
Fill in the information required and then click next.



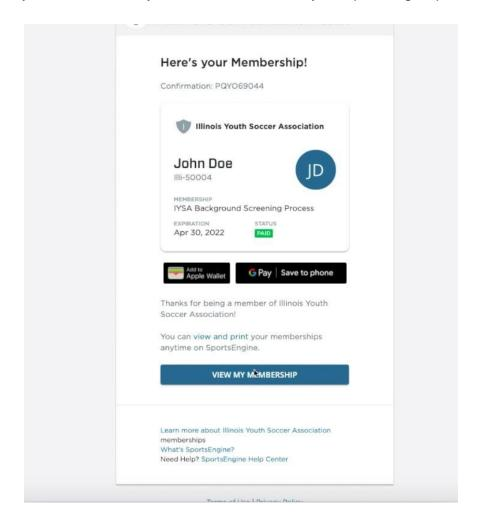
Sign off on all required IYSA waivers.



On the review membership page, click continue to payment but note there will be no payment.

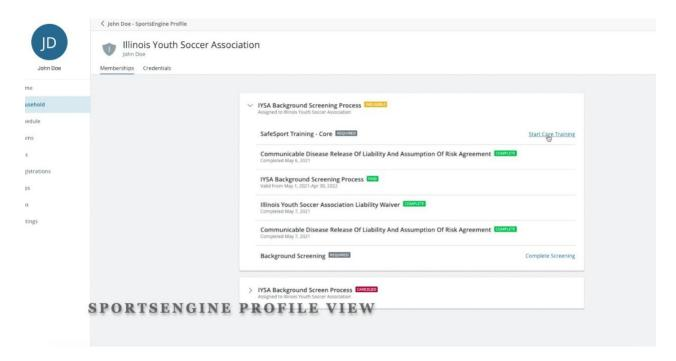


Then you will be brought to a confirmation page of your membership where you can then access your requirements to still complete or you can access them via the email confirmation you will receive or, you can access them via your SportsEngine profile.



Step 2: Complete Other 2023-2024 IYSA Risk Management Requirements

The remaining requirements can be accessed for completion via the membership confirmation email you received or directly in your SportsEngine profile.



Here is how to access your eligibility requirements within your SportsEngine profile.

SafeSport - The SafeSport link will prompt you to provide proof of completion if previously taken or to continue and complete required training.



Background Screening -The NCSI background screening link is a registration to request a background screen and submit your CDC concussion certificate.



Your status will continue to show "Ineligible" until all requirements are submitted and background screening is complete and then your status will change to "Eligible" for the 2023-2024 season.